

**Original Study** 

Global Survey on Pancreatic Surgery during the COVID-19 Pandemic

A. Oba, MD, PhD<sup>1,2</sup>\*, T.F. Stoop, BSc<sup>1,3</sup>\*, M. Löhr, MD, PhD<sup>4</sup>, T. Hackert, MD<sup>5</sup>, N. Zyromski, MD<sup>6</sup>, W.H. Nealon, MD<sup>7</sup>, M. Unno, MD, PhD<sup>8</sup>, R.D. Schulick, MD, MBA, FACS<sup>1</sup>, M.H. Al-Musawi, MD, MBChB, MSc, FIBMS, FRCS<sup>9</sup>, W. Wu, MD<sup>10</sup>, Y. Zhao, MD, PhD<sup>10</sup>, S. Satoi, MD, PhD<sup>11‡</sup>, C.L. Wolfgang, MD, PhD<sup>12‡</sup>, M. Abu Hilal, MD<sup>13‡</sup>, PhD, M.G. Besselink, MD, PhD<sup>3‡</sup>, and M. Del Chiaro, MD, PhD, FACS<sup>1‡</sup> on behalf of the Pancreas Club, European Pancreatic Club, Chinese Pancreatic Surgery Association, European Consortium on Minimally Invasive Pancreatic Surgery, Study Group of Preoperative Therapy for Pancreatic Cancer, Study Group of Pancreatic Ductal Adenocarcinoma with Peritoneal Metastasis, and International Study Group on Cystic Tumors of the Pancreas.

<sup>1</sup>Division of Surgical Oncology, Department of Surgery, University of Colorado, Anschutz Medical Campus, Aurora, Colorado, USA

<sup>2</sup>Department of Hepatobiliary and Pancreatic Surgery, Cancer Institute Hospital, Japanese Foundation

for Cancer Research, Ariake, Tokyo, Japan

<sup>3</sup>Department of Surgery, Cancer Center Amsterdam, Amsterdam UMC, University of Amsterdam, Amsterdam, The Netherlands

<sup>4</sup>Pancreatic Surgery Unit, Division of Surgery, CLINTEC, Karolinska Institute at Center for Digestive

Diseases, Karolinska University Hospital, Stockholm, Sweden

<sup>5</sup>Department of General, Visceral and Transplantation Surgery, University of Heidelberg, Germany

<sup>6</sup>Department of Surgery, Indiana University, Indianapolis, USA

<sup>7</sup>Department of Surgery, Northwell Health, Long Island, USA

<sup>8</sup>Department of Surgery, Tohoku University Graduate School of Medicine, Sendai, Japan

<sup>9</sup>Clinical Trials Office, Department of Surgery, University of Colorado, Anschutz Medical Campus, Aurora, Colorado, USA


<sup>10</sup>Department of General Surgery, Peking Union Medical College Hospital, Peking Union Medical College & Chinese Academy of Medical Sciences, Beijing, China

<sup>11</sup>Department Surgery, Kansai Medical University, Osaka, Japan

<sup>12</sup>Department of Surgery, Johns Hopkins Hospital, Baltimore, USA

<sup>13</sup>Department of Surgery, Fondazione Poliambulanza, Istituto Ospedaliero, Brescia, Italy

- \* These authors contributed equally to this paper.
- # These authors are shared supervisors.



Corresponding author

Marco Del Chiaro, MD, PhD, FACS

**Division Chief Surgical Oncology** 

Director of the Hepato-Biliary-Pancreatic Program

Director of the NPF designated National Center of Excellence for Pancreatic Cancer

University of Colorado Anschutz Medical Campus | Department of Surgery

12631 E. 17<sup>th</sup> Avenue, C-313 | Aurora, CO 80045

E-mail: marco.delchiaro@cuanschutz.edu (during review process: atsushi.oba@cuanschutz.edu)

Financial disclosure/conflicts of interest: None to declare.

Key words: COVID-19; pancreatic surgery; SARS-CoV-2; pandemic; pancreatic cancer; intensive care unit; neoadjuvant treatment; intraductal papillary mucinous neoplasms; pancreatic neuroendocrine tumor, distal bile duct cancer; resectability, minimally invasive surgery; hospital volume; CA19-9; ampullary adenocarcinoma; duodenal adenocarcinoma; chronic pancreatitis; pancreatic necrosis.

Short running head: Pancreatic surgery during COVID-19 pandemic

Word count: 2649



#### INTRODUCTION

The World Health Organization (WHO) declared a pandemic of coronavirus disease (COVID-19) (SARS-CoV-2) on March 11, 2020. The rapid spread of COVID-19 infections heavily impacts health care systems worldwide, resulting in limitations in both hospital and intensive care unit (ICU) capacity. As a result, this pandemic not only affects COVID-19 patients, but strikes the entire health care system including the care for patients with pancreatic cancer and other pancreatic diseases.

Recent large series suggest an increased risk for cancer patients to develop severe complications when infected by COVID-19, including those who were treated with surgery or chemotherapy in the last month.<sup>4</sup> Pursuing oncological care exposes both health care professionals and vulnerable patients to become infected by COVID-19. However, the inability to receive medical and/or surgical care seems to be an equal threat for cancer patients as well.<sup>5</sup> The highly aggressive biology of pancreatic cancer requires the continuation of oncological care during the COVID-19 pandemic,<sup>6,7</sup> but an unambiguous strategy is needed to support health care professionals in clinical decision-making.

Therefore, this international survey study aimed to clarify the role of pancreatic surgery during the COVID-19 pandemic through 21 statements, aiming to optimize safety for patients and clinicians, and safeguard health care.

## **METHODS**

### Survey

An online survey was designed and submitted to all members of seven international pancreatic associations and study groups: the Pancreas Club, European Pancreatic Club, Chinese Pancreatic Surgery Association, European Consortium on Minimally Invasive Pancreatic Surgery, Study Group of Preoperative Therapy for Pancreatic Cancer, Study Group of Pancreatic Ductal Adenocarcinoma with Peritoneal Metastasis, and International Study Group on Cystic Tumors of the Pancreas using Google Forms (Google LLC, Menlo Park California, USA). Both surgeons and non-surgeons (e.g. gastroenterologists and medical oncologists) were asked to participate in this survey to balance the discussion.

The survey consisted of 36 questions on baseline characteristics, the local impact of the COVID-19 pandemic on pancreatic surgery (i.e. number of pancreatic resections, triage, and screening), and 21 statements about the role of pancreatic surgery in the current era of the COVID-19 pandemic. Each statement had to be appraised using three options: agree, disagree, and uncertain. See **Text – Supplemental Digital Content 1** for the survey.

The survey was conducted in the first two weeks of April 2020. Non-respondents were reminded twice, because of the rapid developments in the current COVID-19 crisis and need for novel policy development a relatively short time window was used. Respondents were asked to register their name and institution to prevent overlap of members between the above-mentioned associations. The response rate could not be calculated since associations submitted the survey themselves. All study procedures were reviewed and approved by the Colorado Multiple Institutional Review Board (COMIRB) (protocol #20-0843) at the University of Colorado.

### **Definitions**

Pancreatic ductal adenocarcinoma, bile duct cancer, duodenal and ampullary adenocarcinomas, intraductal papillary mucinous neoplasms (IPMNs) and pancreatic neuroendocrine tumors (pNETs) were defined in accordance to the WHO definitions.<sup>8,9</sup> A hospital was defined as a high-volume pancreatic center when performing ≥20 pancreatoduodenectomies



annually.<sup>10</sup> Consensus was defined as >80% agreement among respondents and moderate agreement was defined as 60-80% agreement among them.

## Statistical analysis

Variables were processed and analyzed using IBM SPSS Statistics for Microsoft Windows version 26 (IBM Corp., Orchard Road Armonk, New York, US). Data were reported as number with percentage or as median with interquartile range (IQR). The weekly volume of pancreatic resections before and during the COVID-19 pandemic were compared, using the Wilcoxon signed-rank test for non-normally distributed variables. Sensitivity analyses were performed to investigate the influence of specialty, the type of center, and continent. Statistical significance was considered as two-tailed *P*-value < 0.050.



#### RESULTS

#### **Participants**

A total of 337 respondents from 267 centers and 37 countries spanning five continents completed the online survey. See **Figure 1** for the number of responses per country. Most respondents were working in an academic center (n = 286, 84.9%) and the majority of participants were surgeons (n = 302, 89.6%). See **Table 1** for the characteristics of the respondents. The median annual hospital and individual surgeon volume of pancreatic resections were 75 (IQR 46-140) and 35 (IQR 20-60), respectively.

#### Impact of COVID-19 pandemic

During the peak of the COVID-19 pandemic, 67.8% (n = 181) of centers prioritized between different types of pancreatic resections. Prior to pancreatic surgery, most centers screened patients for COVID-19 (n = 233, 87.3%), whereas some centers did not (n = 31, 11.6%). See **Table 2** for the preoperative COVID-19 screening strategy. The majority of centers (n = 166, 62.2%) performed less pancreatic surgery as consequence of the COVID-19 pandemic. From these centers, the weekly numbers of pancreatic resections decreased from 3 (IQR 2-5) to 1 (IQR 0-2) (P < 0.001). In addition, 30.7% (n = 51) of responding centers performed no pancreatic surgery at all.

#### **Statements**

Consensus was reached on 13 from the 21 statements (62%) and moderate agreement was achieved on five (24%) statements. The remaining three statements had an agreement <60%. See **Table 3-5** for the statement outcomes.

## Sensitivity analyses

The statement outcomes barely changed after excluding the non-academic centers, without any shifts in the three categories of agreement. Exclusion of non-surgeons lead to the movement of **statement 5** – regarding the prioritization of patients with limited/without comorbidity for surgery to increase the ICU capacity – to the lowest group of agreement (61.1% to 59.9%).

Analyzing the outcomes of Europe (n = 149, 44.2%), Asia (n = 115, 34.1%) and the Americas (i.e. North and South America) (n = 71, 21.1%) separately demonstrated some changes in agreement. The European respondents did not reach consensus on **statement 3** (76.5% agreement) regarding the prioritization of patients based on objective prognostic factors and comorbidity. In contrast to the overall outcomes, Asia achieved consensus on **statement 4** (81.7% agreement) to prioritize each patient for pancreatic surgery, based on prognostic factors. Whereas Europe agreed on the importance of high-volume centers to operate high-risk patients during the COVID-19 pandemic (87.9% agreement), both Asia (75.7% agreement) and the Americas (76.1% agreement) did not reach consensus on **statement 16**. The recommendation for preoperative screening on COVID-19 (**statement 19**) reached solely consensus (84.5% agreement) in the Americas. See **Table – Supplemental Digital Content 2-4** for the statement outcomes of Europe, Asia and the Americas separately.



#### DISCUSSION

This global survey study aimed to clarify the role of pancreatic surgery during the COVID-19 pandemic through 21 statements. The statements regarding patient selection for the oncological and surgical treatment of pancreatic diseases could assist clinicians in their clinical decision-making and create a starting point for further discussion.

A literature review was performed (see Table - Supplemental Digital Content 5 for the search strategy) to evaluate the current evidence about pancreatic surgery during the COVID-19 pandemic. Kutikov et al. concluded that (suspected) pancreatic cancer does not allow any treatment delay and, therefore, requires immediate surgical treatment, but did not address (neo)adjuvant therapy.<sup>6</sup> Patients with both COVID-19 and cancer or treated with chemotherapy / surgery in the last months seem to be at risk for severe events (i.e. ICU admission requiring invasive ventilation, or death) in comparison to COVID-19 patients without cancer, according to a Chinese series.<sup>4</sup> Therefore, Liang et al. advised to postpone adjuvant chemotherapy or elective surgery for stable cancer in endemic areas.<sup>4</sup> In contrast, Ueda et al. emphasized that adjuvant therapy with curative intent for solid tumors should proceed, and surgery needs prioritization as well.<sup>7</sup> This latter statement is supported by the Society of Surgical Oncology (SSO), stating that hepato-pancreato-biliary malignancies are typically aggressive and, therefore, should not be considered as 'elective' care. <sup>11</sup> In addition, the Society of American Gastrointestinal and Endoscopic Surgeons (SAGES) and the European Association of Endoscopic Surgery (EAES) recommended to postpone all elective surgery with exception of surgical care for life threatening diseases such as progressive malignancies.<sup>12</sup> Nevertheless, the limited evidence regarding the role of pancreatic surgery in the era of the COVID-19 pandemic, underlines the need for an international survey with clear statements, aiming to guide clinicians in their clinical decision-making. The statement outcomes of the present international expert survey revealed several consensus statements as well as statements that need further discussion.

### Triage

Patients with increased risk for postoperative respiratory failure should not be prioritized for surgery in absence of full hospital capacity, according to consensus **statement 6**. In contrast, only 61% agreement was reached on **statement 5** comprising the proposition for surgery only for patients with limited/without comorbidity to minimize the use of ICU capacity for COVID-19 patients. The American College of Surgeons (ACS) underlined consensus **statement 6**, stating that "For elective cases with a high likelihood of postoperative ICU or respirator utilization, it will be more imperative that the risk of delay to the individual patient is balanced against the imminent availability of these resources for patients with COVID-19". The aggressive biology of pancreatic cancer justifies elective pancreatic surgery as indispensable care<sup>12</sup> and, therefore, should not be exclusively performed for very low risk patients as prevention to overload hospital resources (see the section 'Pancreatic cancer' below for further explanation and recommendations). This could be the rationale for a low agreement on **statement 5**. The ACS emphasized that continuation of 'elective' surgical care have to be frequently evaluated and adapted if needed, based on the impact of the COVID-19 pandemic on local resources. A reliable and objective model is needed to stratify patients and guide prioritization in accordance to hospital capabilities, such as the recently developed respiratory failure risk score (RFRS) for elective abdominal and vascular surgery, that identified pancreatic surgery among others as an independent risk factor for postoperative respiratory failure. An independent risk factor for postoperative respiratory failure.

## **Screening and Protection for COVID-19**

Prior to pancreatic surgery, most centers represented in this survey screened their patients for symptoms of COVID-19. No consensus was reached to recommend COVID-19 preoperative testing/screening (statement 19). This seems a plea to obligate some type of screening, but not necessarily with PCR and/or CT chest, particularly considering SAGES. SAGES underlines the recommendation of the Corona Virus Global Surgical Collaborative (CVGSC) to perform some type of screening test for all patients (even if asymptomatic and without risk factors) who will undergo a surgical or interventional endoscopic procedure in institutions seeing high volumes of COVID-19 patients. <sup>12</sup> In addition, ACS advised to wait for the results of COVID-19 testing in patients who may be infected. <sup>13</sup>



Based on consensus, patients who will undergo pancreatic surgery should be informed about the following additional risks: COVID-19 infection during hospitalization, possible non-optimal postoperative management (i.e. shortage of ICU beds), increased risk of COVID-19 related mortality due to surgery or the cancer condition (statement 17). Furthermore, this survey convincingly recommends that operating room (OR) personnel have to wear adequate protective features during surgery, considering their increased risk for COVID-19 infection during surgical procedures (statement 20). 15,16

#### Pancreatic cancer

According to the consensus statements for patients with pancreatic cancer, each patient should be operated after completing neoadjuvant therapy (statement 1), as is also advised by the SSO.<sup>11</sup> However, patients should be prioritized based on objective prognostic factors and comorbidities in case of limited resources. If surgery is postponed, patients should continue with neoadjuvant therapy (statement 3), but neoadjuvant therapy should not be used to select each patient with non-metastatic pancreatic cancer for surgery (statement 2). Subsequently, patients with postponed surgery need to be evaluated as soon as possible for surgery when resources are available again (statement 7). Oba et al. recently described the value of a new nomogram for pancreatic cancer, estimating patients' predicted survival based on preoperative factors and confirmed the prognostic power of known predictive factors.<sup>17</sup> These models could be used for prioritization of surgery for pancreatic cancer in case of limited resources. However, no consensus was reached on statement 4 and 5 to prioritize each pancreatic cancer patient on comorbidity and objective pancreas cancer-related prognostic factors, considering the life threatening nature of pancreatic cancer. Nevertheless, statement 18 – prioritization of COVID-19 patients with a better prognosis over pancreatic cancer patients adhering to the process of triage for hospital resources and ICU beds – did not reach 60% agreement. On the other hand, the difficulty to prioritize between patients with severe COVID-19 or resectable pancreatic cancer is conceivable. See the section 'Triage' for further explanation and recommendations.

Italy has demonstrated the feasibility of continuing crucial cancer care during the COVID-19 pandemic, among others by appropriate resource allocation and separate health care pathways between COVID-19 patients and non-infected cancer patients, structured by performance criteria (e.g. hospital volume).<sup>3,18</sup>

# Periampullary malignancies (without pancreatic cancer)

**Statement 8** proposed to manage distal bile duct cancer as equivalent to pancreatic cancer. However, the lack of consensus (71%) implies that surgery might have slightly less priority in comparison to pancreatic cancer since 23% of respondents disagreed on the other hand. The SSO stated that extrahepatic bile duct cancer and ampullary and duodenal adenocarcinomas should be operated as soon as feasible, regardless of the presence of symptoms. However, a high disagreement rate (40%) was reached on **statement 15** for postponing surgery or giving neoadjuvant chemotherapy for duodenal and ampullary cancers in absence of life threatening risks (i.e. bleeding, bowel obstruction). Since evidence is limited about the efficacy of neoadjuvant chemotherapy for these cancers so far and could not be deemed to stable diseases, many physicians might thought these should be resected as indicated.

### Benign or premalignant pancreatic diseases

Consensus was reached to postpone surgery for benign and premalignant pancreatic diseases, including IPMNs, pNETs, chronic pancreatitis, and infected pancreatic necrosis. Exceptions comprise life threatening complications of chronic pancreatitis or infected pancreatic necrosis, symptomatic pNETs without effective alternative treatment options, or pNETs or IPMNs with suspicion for malignancy (statements 9-14).

#### High-volume care



Volume-outcome relationships in pancreatic surgery are well established with shorter hospital stay and lower mortality in high-volume centers. <sup>10,19,20</sup> Pancreatic surgery in high-risk patients should not be performed in low-volume centers during the COVID-19 pandemic, aiming to reduce the risk of long hospital stay and major complications requiring ICU care (statement 16). Remarkably, the sensitivity analysis revealed that only Europe reached consensus in contrast to Asia and the Americas.

## Minimally invasive surgery

**Statement 21** demonstrated the limited evidence regarding the safety of minimally invasive surgery, illustrated by the substantial percentage of respondents who agreed (65%) or were uncertain (24%). Although previous research has shown that laparoscopy can lead to aerosolization of blood borne viruses, <sup>21,16,15</sup> SAGES advised to continue to perform minimally invasive surgery in accordance to their risk reducing procedural advice. SAGES will monitor emerging evidence considering the limited evidence about the relative risk of COVID-19 spreading in the OR by minimally invasive surgery in comparison to conventional open surgery. <sup>12</sup> The ACS mentioned that aerosol-generating procedures increase the risk for OR personnel and may not be avoidable, but confirmed the insufficiency of evidence to recommend or discommend minimally invasive surgery. <sup>13</sup> Meanwhile, SAGES underlined the proven benefits of minimally invasive surgery to reduce postoperative morbidity and hospital stay and, therefore, should be strongly considered in these patients.

## Strengths and limitations

The strength of this survey is the global range of respondents, representing a wide range of countries and continents. However, the results should be interpreted in light of some limitations. First, only 10.4% non-surgeons (e.g. medical oncologists and gastroenterologists) participated in this survey, which could possibly outbalance the discussion regarding the oncological treatment of pancreatic diseases. Second, a relatively small group of eight countries was responsible for the majority of survey participants (76.6%). Third, only a minority of participants represented the non-academic centers.

# CONCLUSION

In summary, this survey reached consensus on the majority of statements for the role of pancreatic surgery during the COVID-19 pandemic to optimize safety for patients and clinicians and safeguard health care capacity by prioritizing only the most relevant care for patients with non-COVID-19 pancreatic diseases.

The statements maybe be updated, based on more solid evidence about the management of periampullary cancers (i.e. distal bile duct cancer, and duodenal and ampullary adenocarcinomas), preoperative screening modalities, and the safety of minimally invasive surgery in relation to the COVID-19 pandemic.



#### Acknowledgement

The authors thank all participating members and the leadership of the Pancreas Club, European Pancreatic Club, Chinese Pancreatic Surgery Association, European Consortium on Minimally Invasive Pancreatic Surgery, Study Group of Preoperative Therapy for Pancreatic Cancer, Study Group of Pancreatic Ductal Adenocarcinoma with Peritoneal Metastasis, and International Study Group on Cystic Tumors of the Pancreas for supporting this survey.

#### **Contributors**

AO, TFS, SS, CLW, MAH, MGB, and MDC contributed to the conception and designed the study. AO, TFS, MHA, MGB, and MDC managed the project. AO, TFS, ML, TH, NZ, WHN, MU, RDS, WW, YZ, SS, CLW, MAH, MGB, and MDC contributed to the acquisition, analysis, and interpretation of data. AO, TFS, MGB, and MDC participated in drafting the article. ML, TH, NZ, WHN, MU, RDS, MHA, WW, YZ, SS, CLW, and MAH participated in revising the article critically for important intellectual content. All authors gave final approval of the final manuscript for submission.

### FIGURE AND TABLE LEGEND

FIGURE 1. Number of responses per country

**TABLE 1**. Baseline characteristics

TABLE 2. Preoperative screening for COVID-19

**TABLE 3.** Statement outcomes – Consensus

**TABLE 4**. Statement outcomes – Moderate agreement

**TABLE 5**. Statement outcomes – Low agreement

## SUPPLEMENTARY DIGITAL CONTENT LEGEND


Supplemental Digital Content 1. Text – Survey

Supplemental Digital Content 2. Table – Statement outcomes from Europe

Supplemental Digital Content 3. Table – Statement outcomes from Asia

**Supplemental Digital Content 4**. Table – Statement outcomes from the Americas

Supplemental Digital Content 5. Table – Literature review



#### REFERENCES

- 1. World Health Organization (WHO). Coronavirus disease 2019 (COVID-19): situation report, 51. 2020. Available at: https://apps.who.int/iris/bitstream/handle/10665/331 475/nCoVsitrep11Mar2020-eng.pdf?sequence=1&isAllowed=y. Accessed on: March 28, 2020.
- 2. Grasselli G, Pesenti A, Cecconi M. Critical Care Utilization for the COVID-19 Outbreak in Lombardy, Italy: Early Experience and Forecast During an Emergency Response. *JAMA* 2020; doi:10.1001/jama.2020.4031.
- 3. Pellino G, Spinelli A. How COVID-19 Outbreak Is Impacting Colorectal Cancer Patients in Italy: A Long Shadow Beyond Infection. *Dis Colon Rectum* 2020; doi:10.1097/DCR. 000000000001685.
- 4. Liang W, Guan W, Chen R, et al. Cancer patients in SARS-CoV-2 infection: a nationwide analysis in China. *Lancet Oncol* 2020; **21**(3): 335-7.
- 5. Wang H, Zhang L. Risk of COVID-19 for patients with cancer. *Lancet Oncol* 2020;21**(4**):e181. doi:10.1016/S1470-2045(20)30149-2.
- 6. Kutikov A, Weinberg DS, Edelman MJ, Horwitz EM, Uzzo RG, Fisher RI. A War on Two Fronts: Cancer Care in the Time of COVID-19. *Annals of Internal Medicine* 2020. Available at: https://annals.org/aim/fullarticle/2764022/war-two-fronts-cancer-care-time-covid19?fbclid =IwAR2ouycwL74nYSPEIQTs2DALPQ73ZK3FWTnQh21FkBZOpjef18gldMYXSw4. Accessed on: March 28, 2020.
- 7. Ueda M, Martins R, Hendrie PC, et al. Managing Cancer Care During the COVID-19 Pandemic: Agility and Collaboration Toward a Common Goal. *J Natl Compr Canc Netw* 2020; 1-4. doi:10.6004/jnccn.2020.7560.
- 8. Bosman FT, Carneiro F, Hruban RH, Tniese ND. WHO Classification of Tumors of the Digestive System (4th edition). *Lyon: IARC Press* 2010.
- 9. Tanaka M, Fernandez-del Castillo C, Adsay V, et al. International consensus guidelines 2012 for the management of IPMN and MCN of the pancreas. *Pancreatology* 2012; **12**(3): 183-97.
- 10. Hata T, Motoi F, Ishida M, et al. Effect of Hospital Volume on Surgical Outcomes After Pancreaticoduodenectomy: A Systematic Review and Meta-analysis. *Ann Surg* 2016; **263**(4): 664-72.
- 11. Society of Surgical Oncology (SSO). Resource for Management Options of GI and HPB Cancers. 2020. Available at: https://www.surgonc.org/wp-content/uploads/2020/03/GI-and-HPB-Resource-during-COVID-19-4.6.20.pdf. Accessed on: April 6, 2020.
- 12. Society of American Gastrointestinal and Endoscopic Surgeons (SAGES). SAGES and EAES recommendations regarding surgical response to COVID-19 crisis. Available at: https://www.sages.org/recommendations-surgical-response-covid-19/ Accessed on: April 11, 2020.
- 13. American College of Surgeons (ACS). COVID-19: Elective Case Triage Guidelines for Surgical Care 2020. Available at: https://www.facs.org/covid-19/clinical-guidance/elective-case. Accessed at: April 5, 2020.
- 14. Johnson AP, Altmark RE, Weinstein MS, Pitt HA, Yeo CJ, Cowan SW. Predicting the Risk of Postoperative Respiratory Failure in Elective Abdominal and Vascular Operations Using the National Surgical Quality Improvement Program (NSQIP) Participant Use Data File. *Ann Surg* 2017; **266**(6): 968-74.
- 15. Choi SH, Kwon TG, Chung SK, Kim TH. Surgical smoke may be a biohazard to surgeons performing laparoscopic surgery. *Surgical endoscopy* 2014; **28**(8): 2374-80.
- 16. Kwak HD, Kim SH, Seo YS, Song KJ. Detecting hepatitis B virus in surgical smoke emitted during laparoscopic surgery. *Occup Environ Med* 2016; **73**(12): 857-63.
- 17. Oba A, Croce C, Hosokawa P, et al. Prognosis Based Definition of Resectability in Pancreatic Cancer: A Road Map to New Guidelines. *Ann Surg* 2020; doi:10.1097/SLA.0000000000003859.
- 18. Curigliano G. The Treatment of Patients With Cancer and Containment of COVID-19: Experiences From Italy. *ASCO Daily News* 2020. Available at: https://dailynews.ascopubs. org/do/10.1200/ADN.20.200068/full/. Accessed on: March 28, 2020.



- 19. van der Geest LGM, van Rijssen LB, Molenaar IQ, et al. Volume–outcome relationships in pancreatoduodenectomy for cancer. *HPB (Oxford)* 2016; **18**(4): 317-24.
- 20. van Rijssen LB, Zwart MJ, van Dieren S, et al. Variation in hospital mortality after pancreatoduodenectomy is related to failure to rescue rather than major complications: a nationwide audit. *HPB (Oxford)* 2018; **20**(8): 759-67.
- 21. Alp E, Bijl D, Bleichrodt RP, Hansson B, Voss A. Surgical smoke and infection control. J Hosp Infect 2006; 62(1): 1-5.
- 22. Zheng MH, Boni L, Fingerhut A. Minimally Invasive Surgery and the Novel Coronavirus Outbreak: Lessons Learned in China and Italy. *Ann Surg* 2020; doi:10.1097/SLA.000000000003924

. A Mi	
Age (years)*	49 (41-55)
Profession, n (%)	
Surgeon	302 (89.6)
Gastroenterologist	20 (5.9)
Oncologist	4 (1.2)
Surgical resident	5 (1.5)
Others	6 (1.8)
Type of center, n (%)	
Academic center	286 (84.9)
Non-academic center	51 (15.1)
Experience as attending specialist (years)*	18 (9-25)
Scope of current clinical practice, n (%)	2//
Hepato-pancreato-biliary surgery	177 (52.5)
Pancreatic surgery	62 (18.4)
Surgical oncology	32 (9.5)
General surgery	23 (6.8)
Gastrointestinal surgery	14 (4.2)
Gastroenterology	17 (5.0)
Medical oncology	5 (1.5)
Others	7 (2.1)



#### TABLE 2. PREOPERATIVE SCREENING FOR COVID-19

# ANNALS OF

 ~	
A MONTHLY REVIEW OF SURGICAL SCIE	NCE SINCE 1885

A MONTHLY REVIEW OF SURGICAL SCIENCE SINCE 1885	A	Diagram	lla sautain
	Agree	Disagree	Uncertain
1) Every patient with pancreatic cancer who has already received full NAT should undergo pancreatic surgery, unless surgical facilities and venue in the hospital are emergently reserved for the treatment of COVID-19 patients (i.e. OR is used as ICU, OR personnel is inserted for ICU care).	83.4%	9.2%	7.4%
3) If available resources are limited, surgery should be prioritized to certain patients with pancreatic cancer, based on objective prognostic factors and patients' comorbidity. <sup>17</sup> The rest of the patients could continue to receive NAT.	84.3%	6.5%	9.2%
6) In absence of full hospital capabilities for respiratory support, patients with increased risk for postoperative respiratory failure should not be prioritized for surgery.	84.0%	7.1%	8.9%
7) Prolongation of the NAT needs to be evaluated for patients with pancreatic cancer who refuse surgery or are not be prioritized for surgery. Re-evaluation of resectability needs to be accessed as soon as necessary resources for surgery are available.	92.3%	1.5%	6.2%
9) In case of reduced hospital capacity, patients affected by IPMNs should be considered for surgery only when there is a strong suspicion for cancer. In absence of a strong suspicion for cancer, these patients should be surveilled.	95.3%	3.9%	0.9%
10) Chronic pancreatitis surgery should be postponed, unless the patient is experiencing life threating complications.	98.5%	0.9%	0.6%
11) Patients requiring treatment for infected pancreatic necrosis should be evaluated carefully by a multidisciplinary team, considering the current and projected availability of local resources and the approach that will most expediently evacuate infected necrosis. When intervention is necessary, minimally invasive procedures should receive preference if possible.	94.4%	1.5%	4.2%
12) In absence of suspicion for malignancy, surgery for pNETs should be delayed.	90.2%	5.0%	4.7%
13) In case of suspected malignant pNETs, surgery is recommended for patients when no other effective treatment can be proposed.	81.6%	9.8%	8.6%
14) In case of symptomatic pNETs, surgery can be proposed, according with the local hospital capabilities, if no other effective treatment can be proposed to manage the symptoms.	92.0%	3.0%	5.0%
16) Outcome of pancreatic surgery is superior in high-volume centers. In the event of the COVID-19 pandemic, pancreatic surgery in high-risk patients should not be done in low-volume centers and these patients should be referred to high-volume centers (≥20 PD/year) in order to reduce the risk of long hospital stay and major complications that can require ICU care.	81.3%	6.8%	11.9%
17) Patients who undergo pancreatic surgery during COVID-19 pandemic should be informed about the following additional risks: COVID-19 infection during hospitalization, possible non-optimal postoperative management (i.e. shortage of ICU beds), increased risk of COVID-19 related mortality due to surgery or the cancer condition.	93.5%	1.5%	5.0%
20) Several recent reports showed that there is an increased risk of COVID-19 infection for surgeons and staff during surgical procedures. We, therefore, recommend OR personnel to wear adequate protective features during surgery.	91.7%	4.2%	4.2%

Consensus was defined as >80% agreement among respondents. *NAT*, neoadjuvant therapy; *OR*, operating room; *ICU*, intensive care unit; *IPMNs*; intraductal papillary mucinous neoplasms; *pNETs*, pancreatic neuroendocrine tumors; *PD*, pancreatoduodenectomy.



<b>TABLE 4.</b> STATEMENT	OUTCOMES -	- MODERATE	AGREEMENT
---------------------------	------------	------------	-----------

	Agree	Disagree	Uncertain
4) Objective prognostic factors (e.g. levels of CA19-9, reduction of levels of CA19-9 after NAT, treatment in academic centers) should be used to predict the prognosis for every patient with pancreatic cancer so that prioritization can be made.	68.8%	16.0%	15.1%
5) To prevent ICU bed overload and maximize the availability of ICU bed for COVID-19 patients, surgery should be proposed to patients with limited/without comorbidity.	61.1%	24.9%	13.9%
8) The recommendation for patients with distal bile duct cancer that require PD can be equivalent to those for pancreatic cancer.	70.6%	23.1%	6.2%
19) COVID-19 preoperative testing/screening (e.g. chest CT, PCR) is recommended, but not mandatory. The tests will be done according to the policy of the hospital.	75.1%	19.0%	5.9%
21) Minimally invasive techniques can be performed in accordance to the risk reducing procedural advice of Zheng et al. <sup>22</sup> since the current evidence regarding the increased risk of COVID-19 spreading in the OR by minimally invasive techniques is limited. <sup>12</sup>	64.1%	12.2%	23.7%

Moderate agreement was defined as 60-80% agreement among respondents. NAT, neoadjuvant therapy; OR, operating room; ICU, intensive care unit; CA19-9, cancer antigen 19-9; CT, computer tomography; PCR, polymerase chain reaction.

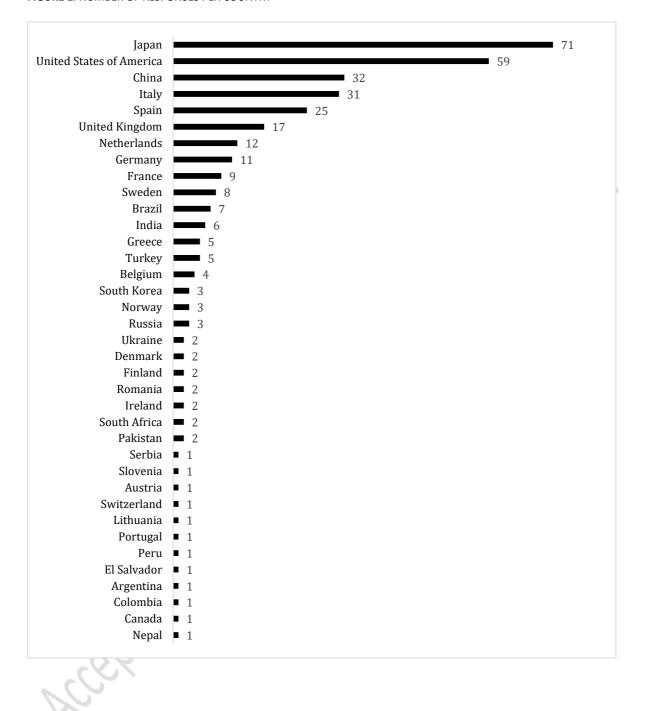


#### **TABLE 5.** STATEMENT OUTCOMES – LOW AGREEMENT

	Agree	Disagree	Uncertain
Every patient affected by non-metastatic pancreatic cancer, independent of the stage of disease (primary resectable, borderline resectable, locally advanced) should receive NAT before surgery, so that the best candidates can be selected and for surgical resection and resources allocation can be rationalized.	59.6%	26.4%	13.9%
5) In case of duodenal and ampullary cancers, surgery can be postponed or neoadjuvant hemotherapy could be considered, unless patients have life threating risks (i.e. bleeding, lowel obstruction).	47.2%	40.4%	12.5%
8) Adhering to the process of triage, hospital resources and ICU beds should be prioritized for COVID-19 patients with better prognosis over patients who undergo urgery for pancreatic cancer.	56.1%	22.6%	21.4%
ow agreement was defined as <60% agreement among respondents. NAT, neoadjuvant the	rapy; <i>ICU</i> ,	intensive care	unit.
Accepied to the light of the li			



FIGURE 1. NUMBER OF RESPONSES PER COUNTRY





**SUPPLEMENTAL DIGITAL CONTENT 1**. TEXT - SURVEY

# PANCREATIC SURGERY DURING THE COVID-19 PANDEMIC

\* Mandatory

o Surgical oncology

Baseline characteristics	
What is your first and last name (because of potential double entry)? *	
What is your age? *	113
	1100
What is your profession? *	, <i>CD</i> ,
o Surgeon	X 3
o Gastroenterologist	
o Oncologist	160
o Surgical resident	
o Other	0.
If you have answered 'other' in the previous question, please indicate your profes	scion
if you have answered other in the previous question, please mulcate your profes	331011.
What is your experience as attending surgeon / gastroenterologist / oncologist (in	n years)? *
In which country are you currently working? *	
In what type of center are you currently working? *	
o Academic center	
o Non-academic center	
	al davida auto 32 *
What is the name of the center you are currently working for (because of potenti	al double entry)?
Please answer this question if you are a surgeon. What is the number of pancre center (average of the last 3 years)?	atic resections performed annually in your
Please answer this question if you are a surgeon. What is your personnel nu annually (average of the last 3 years)?	mber of pancreatic resections performed
What is the scope of your current clinical practice? *  o General surgery	



- o Gastrointestinal surgery
- o Hepato-pancreato-biliary surgery
- o Pancreatic surgery
- o Liver surgery
- o Gastroenterology
- Medical oncology
- o Other

AgreeDisagreeUncertain

If you h	ave answered 'other' in the previous question, please indicate the scope of your current clinical practice.
Has you	r center performed / is your center performing less pancreatic surgery as consequence of the COVID-19 pandemic?
0	Yes
0	No
0	Unknown
	answer this question if you are a surgeon. What was the number of weekly pancreatic resections in your center the COVID-19 pandemic?
	answer this question if you are a surgeon. What was the number of weekly pancreatic resections in your center he highest peak of COVID-19 up to now?
Didway	or your center prioritize between different types of pancreatic surgery during the peak of COVID-19? *
olu you	Yes
0	No
0	Unknown
Are or v	where patients screened for COVID-19 prior to pancreatic surgery during the peak of COVID-19 in your center?
	e options) *
0	Polymerase chain reaction (PCR)
0	Computer tomography (CT) chest
0	Symptoms
0	None
Stateme	ents
	ements are intended for the peak of the COVID-19 pandemic, a situation of shortage of medical care, staff, and
equipm	
1. Every	patient with pancreatic cancer who has already received full neoadjuvant treatment should undergo pancreatic

surgery, unless surgical facilities and venue in the hospital are emergently reserved for the treatment of COVID-19 patients

(i.e. operating room [OR] is used as intensive care unit [ICU], OR personnel is inserted for ICU care). \*

- 2. Every patient affected by non-metastatic pancreatic cancer, independent of the stage of disease (primary resectable, borderline resectable, locally advanced) should receive neoadjuvant treatment before surgery, so that the best candidates can be selected and for surgical resection and resources allocation can be rationalized. \*
  - o Agree
  - o Disagree
  - Uncertain
- 3. If available resources are limited, surgery should be prioritized to certain patients with pancreatic cancer, based on objective prognostic factors and patients' comorbidity.<sup>17</sup> The rest of the patients could continue to receive neoadjuvant treatment.\*
  - o Agree
  - Disagree
  - o Uncertain
- 4. Objective prognostic factors (e.g. levels of CA19-9, reduction of levels of CA19-9 after neoadjuvant treatment, treatment in academic centers) should be used to predict the prognosis for every patient with pancreatic cancer so that prioritization can be made. \*
  - o Agree
  - o Disagree
  - o Uncertain
- 5. To prevent ICU bed overload and maximize the availability of ICU bed for COVID-19 patients, surgery should be proposed to patients with limited/without comorbidity. \*
  - Agree
  - o Disagree
  - o Uncertain
- 6. In absence of full hospital capabilities for respiratory support, patients with increased risk for postoperative respiratory failure should not be prioritized for surgery. \*
  - o Agree
  - o Disagree
  - Uncertain
- 7. Prolongation of the neoadjuvant treatment needs to be evaluated for patients with pancreatic cancer who refuse surgery or are not be prioritized for surgery. Re-evaluation of resectability needs to be accessed as soon as necessary resources for surgery are available. \*
  - o Agree
  - o Disagree
  - Uncertain
- 8. The recommendation for patients with distal bile duct cancer that require pancreatoduodenectomy can be equivalent to those for pancreatic cancer. \*
  - o Agree
  - o Disagree
  - Uncertain
- 9. In case of reduced hospital capacity, patients affected by intraductal papillary mucinous neoplasms (IPMNs) should be considered for surgery only when there is a strong suspicion for cancer. In absence of a strong suspicion for cancer, these patients should be surveilled. \*
  - o Agree
  - o Disagree
  - o Uncertain

- 10. Chronic pancreatitis surgery should be postponed, unless the patient is experiencing life threating complications. \*
  - Agree
  - o Disagree
  - o Uncertain
- 11. Patients requiring treatment for infected pancreatic necrosis should be evaluated carefully by a multidisciplinary team, considering the current and projected availability of local resources and the approach that will most expediently evacuate infected necrosis. When intervention is necessary, minimally invasive procedures should receive preference if possible. \*
  - o Agree
  - o Disagree
  - o Uncertain
- 12. In absence of suspicion for malignancy, surgery for pancreatic neuroendocrine tumors (pNETs) should be delayed. \*
  - o Agree
  - o Disagree
  - Uncertain
- 13. In case of suspected malignant pNETs, surgery is recommended for patients when no other effective treatment can be proposed. \*
  - Agree
  - o Disagree
  - Uncertain
- 14. In case of symptomatic pNETs, surgery can be proposed, according with the local hospital capabilities, if no other effective treatment can be proposed to manage the symptoms. \*
  - o Agree
  - o Disagree
  - Uncertain
- 15. In case of duodenal and ampullary cancers, surgery can be postponed or neoadjuvant chemotherapy could be considered, unless patients have life threating risks (i.e. bleeding, bowel obstruction). \*
  - Agree
  - o Disagree
  - o Uncertain
- 16. Outcome of pancreatic surgery is superior in high-volume centers. In the event of the COVID-19 pandemic, pancreatic surgery in high-risk patients should not be done in low-volume centers and these patients should be referred to high-volume centers (20 or more pancreatoduodenectomies per year) in order to reduce the risk of long hospital stay and major complications that can require ICU care. \*
  - o Agree
  - Disagree
  - Uncertain
- 17. Patients who undergo pancreatic surgery during COVID-19 pandemic should be informed about the following additional risks: COVID-19 infection during hospitalization, possible non-optimal postoperative management (i.e. shortage of ICU beds), increased risk of COVID-19 related mortality due to surgery or the cancer condition. \*
  - o Agree
  - o Disagree
  - o Uncertain
- 18. Adhering to the process of triage, hospital resources and ICU beds should be prioritized for COVID-19 patients with better prognosis over patients who undergo surgery for pancreatic cancer. \*
  - o Agree



- o Disagree
- o Uncertain
- 19. COVID-19 preoperative testing/screening (e.g. chest CT, PCR) is recommended, but not mandatory. The tests will be done according to the policy of the hospital. \*
  - o Agree
  - o Disagree
  - Uncertain
- 20. Several recent reports showed that there is an increased risk of COVID-19 infection for surgeons and staff during surgical procedures. We, therefore, recommend OR personnel to wear adequate protective features during surgery. \*
  - o Agree
  - o Disagree
  - o Uncertain

Minimally invasive techniques can be performed in accordance to the risk reducing procedural advice of Zheng et al.<sup>22</sup> since the current evidence regarding the increased risk of COVID-19 spreading in the OR by minimally invasive techniques is limited.<sup>12</sup> \*

- o Agree
- o Disagree
- Uncertain



SUPPLEMENTAL DIGITAL CONTENT & JABLETE STATEMENT OUTCOMES FROM EUROPE

	Agree	Disagree	Uncertair
Consensus: >80% agreement	6//	<b>)</b>	
1) Every patient with pancreatic cancer who has already received full NAT should undergo pancreatic surgery, unless surgical facilities and venue in the hospital are emergently reserved for the treatment of COVID-19 patients (i.e. OR is used as ICU, OR personnel is inserted for ICU care).	85.9%	6.7%	7.4%
) In absence of full hospital capabilities for respiratory support, patients with increased risk for postoperative respiratory failure should not be prioritized for surgery.	80.5%	10.7%	8.7%
) Prolongation of the NAT needs to be evaluated for patients with pancreatic cancer who refuse surgery or are not be prioritized for surgery. Revaluation of resectability needs to be accessed as soon as necessary resources for surgery are available.	91.3%	0.7%	8.1%
) In case of reduced hospital capacity, patients affected by IPMNs should be considered for surgery only when there is a strong suspicion for ancer. In absence of a strong suspicion for cancer, these patients should be surveilled.	94.6%	4.0%	1.3%
(LO) Chronic pancreatitis surgery should be postponed, unless the patient is experiencing life threating complications.	98.0%	1.3%	0.7%
11) Patients requiring treatment for infected pancreatic necrosis should be evaluated carefully by a multidisciplinary team, considering the current and projected availability of local resources and the approach that will most expediently evacuate infected necrosis. When intervention is necessary, minimally invasive procedures should receive preference if possible.	95.3%	2.0%	2.7%
12) In absence of suspicion for malignancy, surgery for pNETs should be delayed.	91.9%	4.7%	3.4%
13) In case of suspected malignant pNETs, surgery is recommended for patients when no other effective treatment can be proposed.	81.2%	10.1%	8.7%
1.4) In case of symptomatic pNETs, surgery can be proposed, according with the local hospital capabilities, if no other effective treatment can be proposed to manage the symptoms.	89.9%	5.4%	4.7%
L6) Outcome of pancreatic surgery is superior in high-volume centers. In the event of the COVID-19 pandemic, pancreatic surgery in high-risk patients should not be done in low-volume centers and these patients should be referred to high-volume centers (≥20 PD/year) in order to reduce the risk of long hospital stay and major complications that can require ICU care.		4.7%	7.4%
17) Patients who undergo pancreatic surgery during COVID-19 pandemic should be informed about the following additional risks: COVID-19 infection during hospitalization, possible non-optimal postoperative management (i.e. shortage of ICU beds), increased risk of COVID-19 related mortality due to surgery or the cancer condition.		1.3%	5.4%
20) Several recent reports showed that there is an increased risk of COVID-19 infection for surgeons and staff during surgical procedures. We, therefore, recommend OR personnel to wear adequate protective features during surgery.			



3) If available resources are limited, surgery should be prioritized to certain patients with pancreatic cancer, based on objective prognostic factors and patients' comorbidity. <sup>17</sup> The rest of the patients could continue to receive NAT.	76.5%	10.1%	13.4%
4) Objective prognostic factors (e.g. levels of CA19-9, reduction of levels of CA19-9 after NAT, treatment in academic centers) should be used to predict the prognosis for every patient with pancreatic cancer so that prioritization can be made.	60.4%	22.1%	17.4%
8) The recommendation for patients with distal bile duct cancer that require PD can be equivalent to those for pancreatic cancer.	73.8%	21.5%	4.7%
19) COVID-19 preoperative testing/screening (e.g. chest CT, PCR) is recommended, but not mandatory. The tests will be done according to the policy of the hospital.	69.8%	26.8%	3.4%
21) Minimally invasive techniques can be performed in accordance to the risk reducing procedural advice of Zheng et al. <sup>22</sup> since the current evidence regarding the increased risk of COVID-19 spreading in the OR by minimally invasive techniques is limited. <sup>12</sup>	68.5%	12.8%	18.8%
<60% agreement			
2) Every patient affected by non-metastatic pancreatic cancer, independent of the stage of disease (primary resectable, borderline resectable, locally advanced) should receive NAT before surgery, so that the best candidates can be selected and for surgical resection and resources allocation can be rationalized.	46.3%	36.9%	16.8%
5) To prevent ICU bed overload and maximize the availability of ICU bed for COVID-19 patients, surgery should be proposed to patients with limited/without comorbidity.	57.0%	32.2%	10.7%
15) In case of duodenal and ampullary cancers, surgery can be postponed or neoadjuvant chemotherapy could be considered, unless patients have life threating risks (i.e. bleeding, bowel obstruction).	39.6%	50.3%	10.1%
18) Adhering to the process of triage, hospital resources and ICU beds should be prioritized for COVID-19 patients with better prognosis over patients who undergo surgery for pancreatic cancer.	49.7%	26.2%	24.2%

	Agree	Disagree	Uncertain
Consensus: >80% agreement	8/- /	>	
3) If available resources are limited, surgery should be prioritized to certain patients with pancreatic cancer, based on objective prognostic factors and patients' comorbidity. <sup>17</sup> The rest of the patients could continue to receive NAT.	89.6%	3.5%	7.0%
4) Objective prognostic factors (e.g. levels of CA19-9, reduction of levels of CA19-9 after NAT, treatment in academic centers) should be used to predict the prognosis for every patient with pancreatic cancer so that prioritization can be made.	81.7%	5.2%	13.0%
6) In absence of full hospital capabilities for respiratory support, patients with increased risk for postoperative respiratory failure should not be prioritized for surgery.	85.2%	3.5%	11.3%
7) Prolongation of the NAT needs to be evaluated for patients with pancreatic cancer who refuse surgery or are not be prioritized for surgery. Reevaluation of resectability needs to be accessed as soon as necessary resources for surgery are available.	93.0%	1.7%	5.2%
9) In case of reduced hospital capacity, patients affected by IPMNs should be considered for surgery only when there is a strong suspicion for cancer. In absence of a strong suspicion for cancer, these patients should be surveilled.	95.7%	3.5%	0.9%
10) Chronic pancreatitis surgery should be postponed, unless the patient is experiencing life threating complications.	98.3%	0.9%	0.9%
11) Patients requiring treatment for infected pancreatic necrosis should be evaluated carefully by a multidisciplinary team, considering the current and projected availability of local resources and the approach that will most expediently evacuate infected necrosis. When intervention is necessary, minimally invasive procedures should receive preference if possible.	95.7%	0.9%	3.5%
12) In absence of suspicion for malignancy, surgery for pNETs should be delayed.	89.6%	4.3%	6.1%
13) In case of suspected malignant pNETs, surgery is recommended for patients when no other effective treatment can be proposed.	84.3%	7.0%	8.7%
14) In case of symptomatic pNETs, surgery can be proposed, according with the local hospital capabilities, if no other effective treatment can be proposed to manage the symptoms.	93.9%	0.0%	6.1%
17) Patients who undergo pancreatic surgery during COVID-19 pandemic should be informed about the following additional risks: COVID-19 infection during hospitalization, possible non-optimal postoperative management (i.e. shortage of ICU beds), increased risk of COVID-19 related mortality due to surgery or the cancer condition.	93.0%	0.9%	6.1%
20) Several recent reports showed that there is an increased risk of COVID-19 infection for surgeons and staff during surgical procedures. We,	87.8%	3.5%	8.7%



therefore, recommend OR personnel to wear adequate protective features during surgery.

Moderate agreement: 60-80% agreement	5) ,		
L) Every patient with pancreatic cancer who has already received full NAT should undergo pancreatic surgery, unless surgical facilities and venue in	79.1%	12.2%	8.7%
the hospital are emergently reserved for the treatment of COVID-19 patients (i.e. OR is used as ICU, OR personnel is inserted for ICU care).			
2) Every patient affected by non-metastatic pancreatic cancer, independent of the stage of disease (primary resectable, borderline resectable, locally advanced) should receive NAT before surgery, so that the best candidates can be selected and for surgical resection and resources allocation can be ationalized.	68.7%	16.5%	14.8%
i) To prevent ICU bed overload and maximize the availability of ICU bed for COVID-19 patients, surgery should be proposed to patients with imited/without comorbidity.	67.8%	19.1%	13.0%
) The recommendation for patients with distal bile duct cancer that require PD can be equivalent to those for pancreatic cancer.	65.2%	25.2%	9.6%
1.6) Outcome of pancreatic surgery is superior in high-volume centers. In the event of the COVID-19 pandemic, pancreatic surgery in high-risk patients should not be done in low-volume centers and these patients should be referred to high-volume centers (≥20 PD/year) in order to reduce the risk of long hospital stay and major complications that can require ICU care.	75.7%	8.7%	15.7%
8) Adhering to the process of triage, hospital resources and ICU beds should be prioritized for COVID-19 patients with better prognosis over atients who undergo surgery for pancreatic cancer.	60.0%	21.7%	18.3%
9) COVID-19 preoperative testing/screening (e.g. chest CT, PCR) is recommended, but not mandatory. The tests will be done according to the policy of the hospital.	75.7%	13.9%	10.4%
x60% agreement			
(.5) In case of duodenal and ampullary cancers, surgery can be postponed or neoadjuvant chemotherapy could be considered, unless patients have ife threating risks (i.e. bleeding, bowel obstruction).	52.2%	29.6%	18.3%
1) Minimally invasive techniques can be performed in accordance to the risk reducing procedural advice of Zheng et al. <sup>22</sup> since the current evidence egarding the increased risk of COVID-19 spreading in the OR by minimally invasive techniques is limited. <sup>12</sup>	55.7%	9.6%	34.8%





	Agree	Disagree	Uncertain
Consensus: >80% agreement	5) ,	)	
1) Every patient with pancreatic cancer who has already received full NAT should undergo pancreatic surgery, unless surgical facilities and venue in the hospital are emergently reserved for the treatment of COVID-19 patients (i.e. OR is used as ICU, OR personnel is inserted for ICU care).	84.5%	9.9%	5.6%
3) If available resources are limited, surgery should be prioritized to certain patients with pancreatic cancer, based on objective prognostic factors and patients' comorbidity. <sup>17</sup> The rest of the patients could continue to receive NAT.	91.5%	4.2%	4.2%
6) In absence of full hospital capabilities for respiratory support, patients with increased risk for postoperative respiratory failure should not be prioritized for surgery.	88.7%	5.6%	5.6%
7) Prolongation of the NAT needs to be evaluated for patients with pancreatic cancer who refuse surgery or are not be prioritized for surgery. Re-evaluation of resectability needs to be accessed as soon as necessary resources for surgery are available.	93.0%	2.8%	4.2%
9) In case of reduced hospital capacity, patients affected by IPMNs should be considered for surgery only when there is a strong suspicion for cancer. In absence of a strong suspicion for cancer, these patients should be surveilled.	95.8%	4.2%	0.0%
10) Chronic pancreatitis surgery should be postponed, unless the patient is experiencing life threating complications.	100%	0.0%	0.0%
11) Patients requiring treatment for infected pancreatic necrosis should be evaluated carefully by a multidisciplinary team, considering the current and projected availability of local resources and the approach that will most expediently evacuate infected necrosis. When intervention is necessary, minimally invasive procedures should receive preference if possible.	90.1%	1.4%	8.5%
12) In absence of suspicion for malignancy, surgery for pNETs should be delayed.	87.3%	7.0%	5.6%
14) In case of symptomatic pNETs, surgery can be proposed, according with the local hospital capabilities, if no other effective treatment can be proposed to manage the symptoms.	94.4%	2.8%	2.8%
17) Patients who undergo pancreatic surgery during COVID-19 pandemic should be informed about the following additional risks: COVID-19 infection during hospitalization, possible non-optimal postoperative management (i.e. shortage of ICU beds), increased risk of COVID-19 related mortality due to surgery or the cancer condition.	94.4%	2.8%	2.8%
19) COVID-19 preoperative testing/screening (e.g. chest CT, PCR) is recommended, but not mandatory. The tests will be done according to the policy of the hospital.	84.5%	11.3%	4.2%



20) Several recent reports showed that there is an increased risk of COVID-19 infection for surgeons and staff during surgical procedures. We, 2.8% 2.8% therefore, recommend OR personnel to wear adequate protective features during surgery.

Moderate agreement: 60-80% agreement			
2) Every patient affected by non-metastatic pancreatic cancer, independent of the stage of disease (primary resectable, borderline resectable, locally advanced) should receive NAT before surgery, so that the best candidates can be selected and for surgical resection and resources allocation can be rationalized.	74.6%	19.7%	5.6%
1) Objective prognostic factors (e.g. levels of CA19-9, reduction of levels of CA19-9 after NAT, treatment in academic centers) should be used to predict the prognosis for every patient with pancreatic cancer so that prioritization can be made.	66.2%	19.7%	14.1%
3) The recommendation for patients with distal bile duct cancer that require PD can be equivalent to those for pancreatic cancer.	73.2%	22.5%	4.2%
13) In case of suspected malignant pNETs, surgery is recommended for patients when no other effective treatment can be proposed.	78.9%	12.7%	8.5%
1.6) Outcome of pancreatic surgery is superior in high-volume centers. In the event of the COVID-19 pandemic, pancreatic surgery in high-risk patients should not be done in low-volume centers and these patients should be referred to high-volume centers (≥20 PD/year) in order to reduce the risk of long hospital stay and major complications that can require ICU care.	76.1%	8.5%	15.5%
8) Adhering to the process of triage, hospital resources and ICU beds should be prioritized for COVID-19 patients with better prognosis over patients who undergo surgery for pancreatic cancer.	62.0%	16.9%	21.1%
21) Minimally invasive techniques can be performed in accordance to the risk reducing procedural advice of Zheng et al. <sup>22</sup> since the current evidence egarding the increased risk of COVID-19 spreading in the OR by minimally invasive techniques is limited. <sup>12</sup>	69.0%	14.1%	16.9%
x60% agreement			
5) To prevent ICU bed overload and maximize the availability of ICU bed for COVID-19 patients, surgery should be proposed to patients with imited/without comorbidity.	59.2%	18.3%	22.5%
L5) In case of duodenal and ampullary cancers, surgery can be postponed or neoadjuvant chemotherapy could be considered, unless patients have ife threating risks (i.e. bleeding, bowel obstruction).	53.5%	38.0%	8.5%

pancreatoduodenectomy; CA19-9, cancer antigen 19-9; CT, computer tomography; PCR, polymerase chain reaction.





#### **SUPPLEMENTAL DIGITAL CONTENT 5. TABLE – LITERATURE REVIEW**

Database	Syntax	Hits
PubMed	1. ((COVID-19) OR (Coronavirus disease) OR (Corona) OR (SARS virus))	25
	AND	
	((surgery) AND ((pancreas) OR (pancreatic)))	
	2. ((COVID-19) OR (Coronavirus disease) OR (Corona) OR (SARS virus))	321
	AND	190
	((surgery) AND ((pancreas) OR (pancreatic) OR (cancer)))	11/20
		346
	15	
	2/10.	
	710	
	X60	
	EG/E	
NC		